

For more information visit:

http://kanehealth.com/Pages/Flu.aspx

# Weekly Influenza Surveillance Summary

WEEK 3: Jan 15 - Jan 21, 2023

January 27, 2023

#### Overview

Influenza surveillance for Kane County Health Department includes the collection of data from hospital emergency rooms, laboratories, and public schools. Our participants have reported the following aggregate measures:

- Among four reporting hospital emergency rooms, 5% of visits were for influenza-like illness (ILI).<sup>1</sup>
- During Week 3, 3 labs reported that 6 of 455 (1.3%) specimens tested for influenza were positive.<sup>2</sup>
- The ILI absenteeism rate for public schools in Kane County was 1.0%. No public school was closed due to increased ILI activity
- As of the week ending January 21, there have been 34 influenzarelated ICU admissions reported to the health department.
- To date, 2 outbreaks of influenza have been reported in Long-Term Care/Assisted Living facilities in Kane County.

<sup>1</sup>Influenza-like illness (ILI) is defined as fever > 100°F with cough or sore throat without other known cause

<sup>2</sup>Rapid influenza testing cannot distinguish influenza infections caused by novel influenza A viruses. The sensitivity of this type of testing has been shown to range between 20-100% for seasonal influenza viruses. A negative result does not exclude influenza virus infection.

\*All data are provisional

## **Emergency Room Visits**

During Week 3, 4.6% of reported hospital emergency room visits were for influenza-like illness (ILI).<sup>1</sup>

Each week, data for the 2022-23 season will be presented with data from the previous flu seasons to show the trend of ER visits for ILI over time.

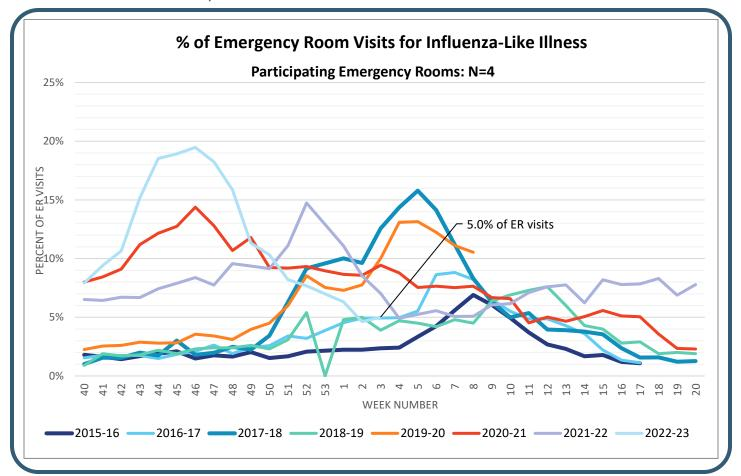
Visits for influenza-like illness to reporting emergency rooms during Week 3 had the following age distribution:

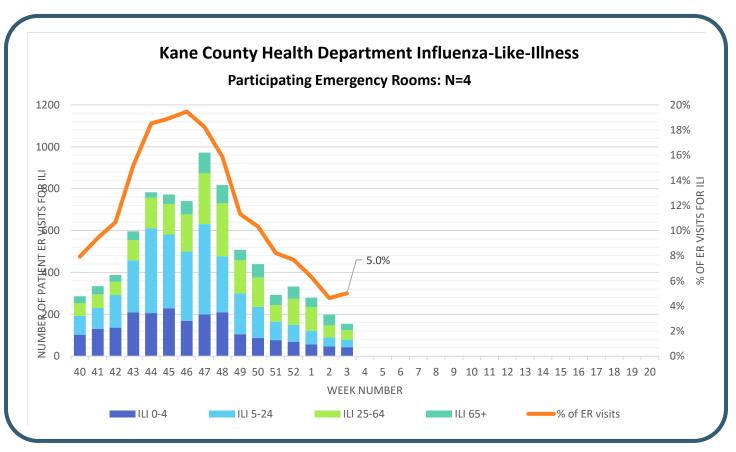
0-4 years: 27.8% of all ILI visits
5-24 years: 23.2% of all ILI visits
25-64 years: 29.0% of all ILI visits
65+ years: 20.0% of all ILI visits

Throughout the season, KCHD will provide updated information on the total number of people visiting the emergency room for ILI, and what age groups make up those visits.

<sup>&</sup>lt;sup>1</sup>Influenza-like illness (ILI) is defined as fever > 100°F with cough or sore throat without other known cause

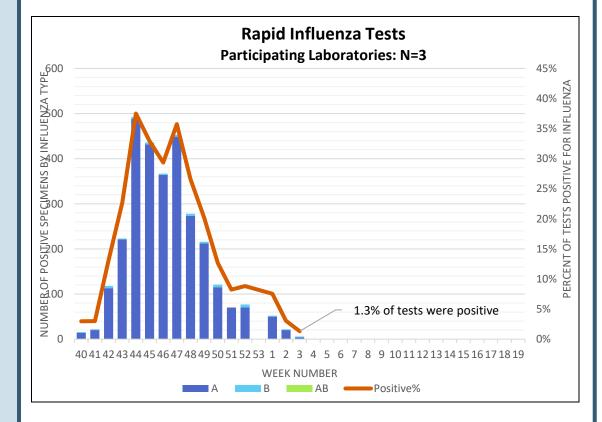
<sup>\*</sup>All data are provisional





# **Laboratory Tests**

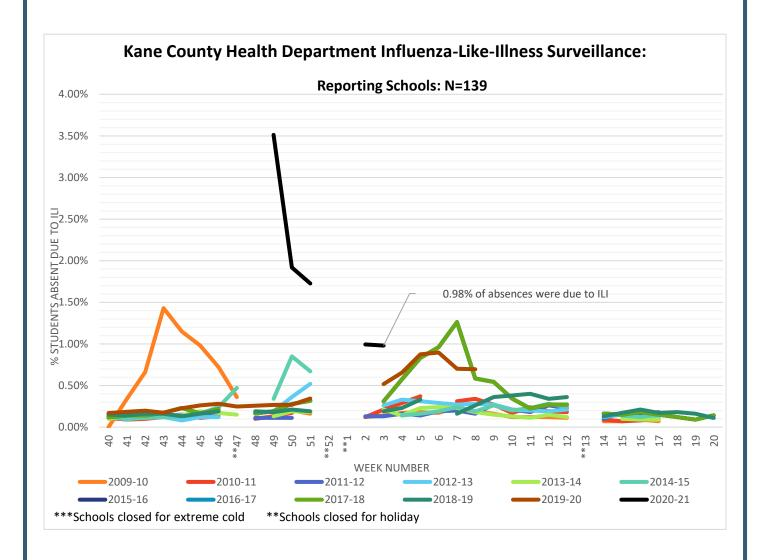
Kane County Labs (3)	Week: 3 Season T			n Total
Raise Educity Education	Number	Percent	Number	Percent
Specimens Tested	455		14,966	
Specimens Positive	6	1.3%	2,969	19.8%
Positive Specimens by Type				
Influenza A	4	66.7%	2915	98.2%
Influenza B	2	33.3%	54	1.8%
Influenza AB	0	0.0%	0	0.0%
Unknown	0	0.0%	0	0.0%



Rapid influenza testing cannot distinguish influenza infections caused by novel influenza A viruses. The sensitivity of this type of testing has been shown to range between 20-100% for seasonal influenza viruses. A negative result does not exclude influenza virus infection.

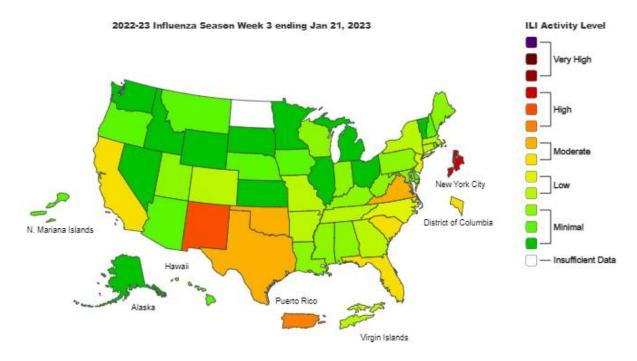
\*All data are provisional

### Student Absenteeism



Influenza-like illness (ILI) is defined as fever > 100°F with cough or sore throat without other known cause.

<sup>\*</sup>All data are provisional



https://www.cdc.gov/flu/weekly/usmap.htm

No Activity: No laboratory-confirmed cases of influenza and no reported increase in the number of cases of ILI.

Sporadic: Small numbers of laboratory-confirmed influenza cases or a single laboratory-confirmed influenza outbreak

has been reported, but there is no increase in cases of ILI.

**Local**: Outbreaks of influenza or increases in ILI cases and recent laboratory-confirmed influenza in a single region

of the state.

**Regional**: Outbreaks of influenza or increases in ILI and recent laboratory confirmed influenza in at least two but less

than half the regions of the state with recent laboratory evidence of influenza in those regions.

Widespread: Outbreaks of influenza or increases in ILI cases and recent laboratory-confirmed influenza in at least half the

regions of the state with recent laboratory evidence of influenza in the state.

#### **Additional Resources:**

Kane County Health Department Influenza Website

CDC Influenza Website

Illinois Department of Public Health Website

Northern Illinois Public Health Consortium: Flu Resources for Public Health Communicators